

## RC10B6.3 vs. RC10B6.4 Comparison



ACCOUNTED TO GLEVEN

Updated 13mm shocks, pistons and springs. **B6.4 offers: 13mm shocks.** B6.3 offers: 12mm shocks.




New 22.5 kickup and bulkhead options. B6.4 offers: 20.0, 22.5 and 25.0. B6.3 offers: 25.0 and 30.0.




Updated new body design.



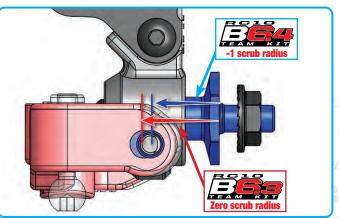
**Updated top plate and ballstud mount** 



New chassis profile and ESC tray location. B6.4 has weight moved forward.



New adjustable height steering system. B6.3 is not adjustable



-1 caster/steering blocks move the pivot closer to the wheel center for smoother steering



**Updated fan mounts and fan location** 



